

Initial Project Analysis Tool (IPAT)

Supported by LSIS

Gordon Riddell, Deputy Director Business Innovations

W: slcollege.ac.uk

T: 0116 264 3555 E:enquiries@sl

E:enquiries@slcollege.ac.uk



IPAT Workshop Agenda

- Objectives and results
- What it is
- Top 10 tips
- What not to do
- Benefits from implementing this tool
- What it looks like & The stages of completion
- Questions



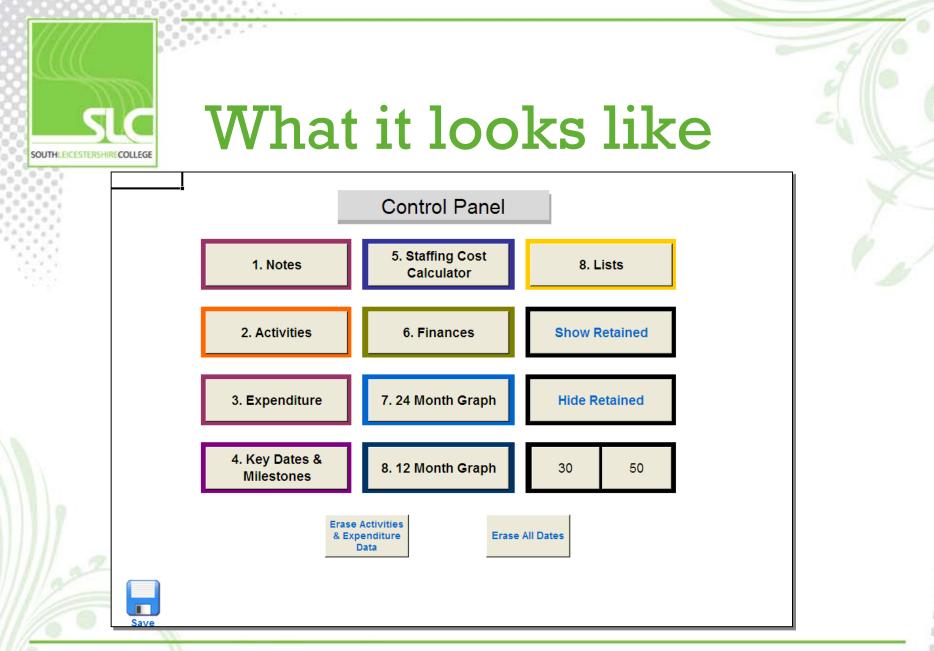
Benefits

- Saves you time & money saving SLC on average £880 / project
- You control the detail detailed or high-level
- Helps you hit all the key things
- It's difficult to argue with
- It summarises your projects rapidly
- Project reviews can be done on one A4 sheet
- Short, digestible output report of 3 pages in total
- Please your Financial Director with built in cash flows and cash flow graphs
- Easy to learn and use a simple Excel 2003 spreadsheet
- Any basic excel user can complete one
- It can be quickly bespoked to suit your operation Oh, and it's free.


The 4 stages of completion

- Free-format Notes page (optional)
- Activities Page
- Expenditure page (staffing and nonpay)
- Key Dates and Milestones (diary entries).

Gordon Riddell, Deputy Director Business Innovations



Gordon Riddell, Deputy Director Business Innovations

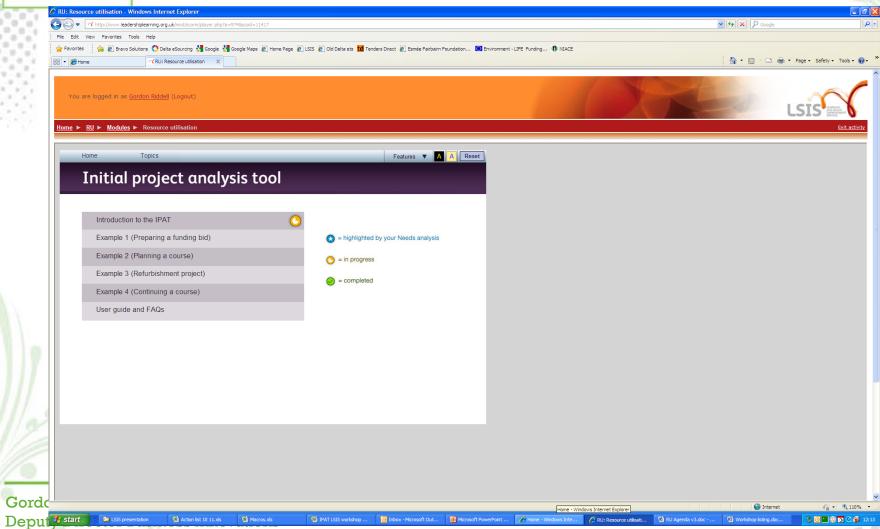


- - - E

Gordon Riddell, Deputy Director Business Innovations



Home/RU/Modules/Resource Utilisation





Questions

